# CBL-1233-00

#### CABLE-SET FOR THE CPU-1233

### CBL-1233-00 Cable Set

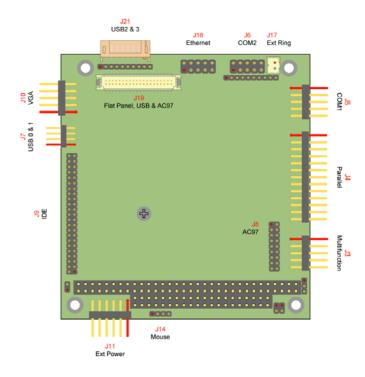
#### Cable Set Overview

- The CBL-1233-00 Cable set is intended to enable customers to start rapidly developing solutions using the CPU-1233 range of modules.
- All the Cables and adaptors are fully RoHS compliant.
- Users should refer to the Module documentation, available from the Eurotech Website in the DownLoad Area, before attempting to use the Module or Cable set.
- Customers should note that all images contained within this document are only intended as a guide, actual cables may vary, but will always meet or exceed the specifications as shown.

#### Cable Set Contents

- 1x 7020000011L: Auxiliary power input
- 1x 700000045L: IDE
- 1x 700000091L: Multifunction Interconnection Cable
- 1x 7030000054L: Mouse Interconnection Cable
- 1x 7000000095L: VGA Output
- 1x 7030000070L: Flat Panel, USB & AC97
- 2x 7000000030L: COM Port
- 1x 700000031L: Parallel Port
- 1x ACS-9079-00: Multifunction Adaptor

#### **CPU-1233 Connector Locations**



## Related Parts

ACS-9092-00: 2 Duel-Port USB type "A" adapters for J7 & J21

ACS-9093-00: AC97 Audio CODEC for J8

ACS-9095-05: RJ45 Ethernet 10/100 adapter for J21



EuroTecH SpA
a member of the Eurotech Group
Via Fratelli Solari, 3/a
33020 Amaro (UD) - Italy
E-mail: sales@eurotech.it

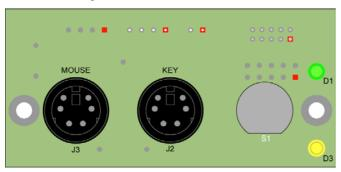
Tel. +39 0433 485 411 - Fax. +39 0433 485 499

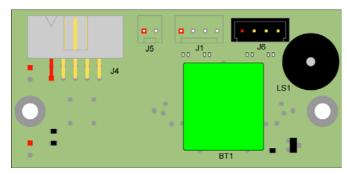
DIGITAL TECHNOLOGIES FOR A BETTER WORLD

# ACS-9079-00: Multifunction Adaptor



#### Connector Layout





## Connector Usage

J1: Not mounted as standard

### J2: Keyboard

Standard PS2 style keyboard connector

#### J3: Mouse

Standard PS2 style Mouse connector

# J4: Main Interface to CPU module

- Male Shrouded IDC Header
- 10pin (5x2)
- 2.54mm pitch
- Use 7000000091L to connect to CPU

Pin#	Use	Pin #	Use
1	Speaker	2	+5V
3	Reset	4	Not Connected
5	Keyboard Data	6	Keyboard Clock
7	Ground	8	+5V
9	VBAT	10	VPP

#### J5: Not mounted as standard

#### J6: Mouse interface

- Male Shrouded IDC Header
- 4pin (4x1)
- 2.54mm pitch
- Use 7030000054L to connect to CPU

Pin#	Use	Pin #	Use
1	Vcc	2	Mouse Clock
3	Ground	4	Mouse Data

## **Other Components**

# BT1: Backup Battery

- Ni-MH
- 3.6V
- 60mAh

LS1: Miniature Speaker

S1: Reset Push-button

D1: Green LED

Power present

D3: Yellow LED
Activity



EuroTecH SpA
a member of the Eurotech Group
Via Fratelli Solari, 3/a
33020 Amaro (UD) - Italy
E-mail: sales@eurotech.it

Tel. +39 0433 485 411 - Fax. +39 0433 485 499

DIGITAL TECHNOLOGIES FOR A BETTER WORLD

# CBL-1233-00

### CABLE-SET FOR THE CPU-1233

## 700000091L: Multifunction Interface



### **Connector Pinout**

Pin#	Use	
1	Speaker Out	
3	Reset Pushbutton	
5	Keyboard Data	
7	Ground	
9	Battery	

Pin #	Use
2	+5 Volts
4	Watchdog
6	Keyboard Clock
8	+5 Volts
10	Not Connected

#### **Connector Details**

Name	Usage	Туре
Cn1	To CPU-1233 ■ J3	Female 10-Pin (5x2), 2.54mm pitch IDC Connector
Cn2	To ACS-9079-00 J4	Female 10-Pin (5x2), 2.54mm pitch IDC Connector

## 7030000054L: Mouse Interface



#### **Connector Pinout**

Cn1 Pin#	Cn2 Pin #	Use
1	1	+5 Volts
2	2	Mouse Clock
3	3	Ground
4	4	Mouse Data

#### **Connector Details**

Name	Usage	Туре
Cn1	To CPU-1233 ■ J14	Female 4-Pin (4x1), 2.00mm pitch IDC Connector
Cn2	To ACS-9079-00 J6	Female 4-pin (4x1), 2.54mm pitch Sil AMP MODU II

# 7020000011L: Auxiliary Power Input



# **Connector Pinout**

Pin #	Colour	Use
1	Black	Ground
3		No Cable
5	White	-5 Volts
7	Black	Ground
9	Brown	Not Connected
11	Purple	+5 VSB

Pin#	Colour	Use
2	Red	+5 Volts
4	Yellow	+12 Volts
6	Blue	-12 Volts
8	Red	+5 Volts
10	Pink	Power Button
12	Green	ATX On

#### **Connector Details**

Name	Usage	Туре
Cn1	To CPU-1233 • J11	Female 12-Pin (6x2), 2.54mm pitch IDC Connector



EuroTecH SpA
a member of the Eurotech Group
Via Fratelli Solari, 3/a
33020 Amaro (UD) - Italy
E-mail: sales@eurotech.it

Tel. +39 0433 485 411 - Fax. +39 0433 485 499

DIGITAL TECHNOLOGIES FOR A BETTER WORLD

# 7000000045L: 2x IDE



### **Connector Details**

Name	Usage	Туре
Cn1	To CPU-1233 ■ J9	Female 44-Pin (22x2), 2.00mm pitch IDC Connector
Cn2	To IDE Device #1	Female 40-Pin (20x2), 2.54mm pitch IDC Connector
Cn3	To IDE Device #2	Female 40-Pin (20x2), 2.54mm pitch IDC Connector

#### **Connector Pinout**

Cn1 Pin#	Cn2/3 Pin #	Usage
1	1	Reset #
3	3	Data 7
5	5	Data 6
7	7	Data 5
9	9	Data 4
11	11	Data 3
13	13	Data 2
15	15	Data 1
17	17	Data 0
19	19	Ground
21	21	DMA Request #

Cn1 Pin#	Cn2/3 Pin #	Usage
2	2	Ground
4	4	Data 8
6	6	Data 9
8	8	Data 10
10	10	Data 11
12	12	Data 12
14	14	Data 13
16	16	Data 14
18	18	Data 15
20	20	Key Pin
22	22	Ground

Cn1 Pin#	Cn2/3 Pin #	Usage
23	23	I/O Write #
25	25	I/O Read #
27	27	I/O Ready #
29	29	DMA Ack. #
31	31	IDE IRQ Channel 0
33	33	Address Bit 1
35	35	Address Bit 0
37	37	Chip Select 0 #
39	39	DASP#/LED
41		Not Connected
43		Not Connected

Cn1 Pin#	Cn2/3 Pin #	Usage
24	24	Ground
26	26	Ground
28	28	SPSYNC/CSEL
30	30	Ground
32	32	Not Connected
34	34	Cable ID
36	36	Address Bit 2
38	38	Chip Select 1 #
40	40	Ground
42		Not Connected
43		Not Connected

# 703000070L: Flat Panel



#### **Connector Details**

Name	Usage	Туре
Cn1	To CPU-1233 ■ J19	HiRose Part Number DF13-40DS-1.25C Female 40-Pin (20x2), 1.25mm pitch
Cable	Length 20 cm	AWG20

## 7000000095L: VGA Output



### **Connector Pinout**

Cn1 Pin#	Cn2 Pin #	Use
1	14	Vertical Sync
3	12	SDA
5	15	SCL
7	-	Not Connected
۵	6788	Ground

Cn1 Pin#	Cn2 Pin#	Use
2	13	Horizontal Sync
4	1	Red
6	2	Green
8	3	Blue
10	5 & 10	Ground

### **Connector Details**

Name	Usage	Туре
Cn1	To CPU-1233 J10	Female 10-Pin (5x2), 2.54mm pitch IDC Connector
Cn2	To VGA Monitor	Female 15 pin D-Sub



EuroTecH SpA
a member of the Eurotech Group
Via Fratelli Solari, 3/a
33020 Amaro (UD) - Italy
E-mail: sales@eurotech.it

Tel. +39 0433 485 411 - Fax. +39 0433 485 499

DIGITAL TECHNOLOGIES FOR A BETTER WORLD

www.eurotech.it

**Note:** The information in this document is subject to change without notice and should not be construed as a commitment by EuroTecH S.p.A. While reasonable precautions have been taken, EuroTecH S.p.A. assumes no responsibility for any error that may appear in this document.

All trademarks or registered trademarks are the properties of their respective companies.

# CBL-1233-00

### CABLE-SET FOR THE CPU-1233

## 700000030L: COM Port



#### **Connector Pinout**

Cn1 Pin#	Cn2 Pin #	Usage
1	1	Data Carrier Detect
3	2	Receive Data
5	3	Transmit Data
7	4	Data Terminal Ready
9	5	Ground

Cn1 Pin#	Cn2 Pin #	Usage
2	6	Data Set Ready
4	7	Request To Send
6	8	Clear To Send
8	9	Ring Indicator
10	-	Not Connected

### **Connector Details**

Name	Usage	Туре
Cn1	To CPU-1233	Female 10-Pin (5x2), 2.54mm pitch IDC Connector
Cn2	COM Port	Male 9-Pin D-Sub

# 700000031L: Parallel Port



### **Connector Pinout**

Cn1 Pin#	Cn2 Pin #	Usage
1	1	-Strobe#
3	2	+Data Bit 0
5	3	+Data Bit 1
7	4	+Data Bit 2
9	5	+Data Bit 3
11	6	+Data Bit 4
13	7	+Data Bit 5
15	8	+Data Bit 6
17	9	+Data Bit 7
19	10	-Acknowledge
21	11	+Busy
23	12	+Paper End
25	13	+Select

Cn1 Pin#	Cn2 Pin #	Usage
2	14	-Auto Feed
4	15	-Error / Fault
6	16	-Printer Initiate
8	17	-Select
10	18	Ground
12	19	Ground
14	20	Ground
16	21	Ground
18	22	Ground
20	23	Ground
22	24	Ground
24	25	Ground
26		Not Connected

### **Connector Details**

Name	Usage	Туре
Cn1	To CPU-1212  J4	Female 26-Pin (13x2), 2.54mm pitch IDC Connector
Cn2	Parallel Port	Female 25-Pin D-Sub



EuroTecH SpA
a member of the Eurotech Group
Via Fratelli Solari, 3/a
33020 Amaro (UD) - Italy
E-mail: sales@eurotech.it

Tel. +39 0433 485 411 - Fax. +39 0433 485 499

DIGITAL TECHNOLOGIES FOR A BETTER WORLD